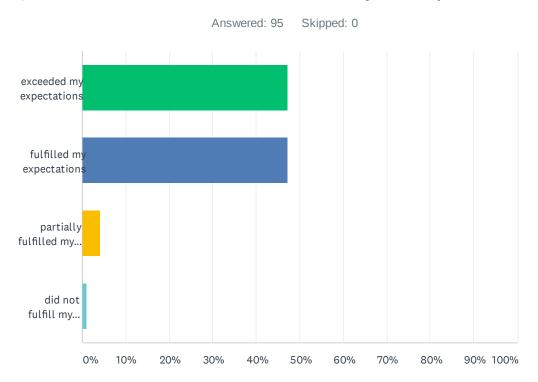
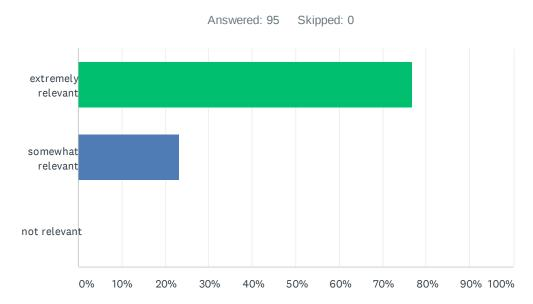
Q1 Did this educational course meet your expectations?



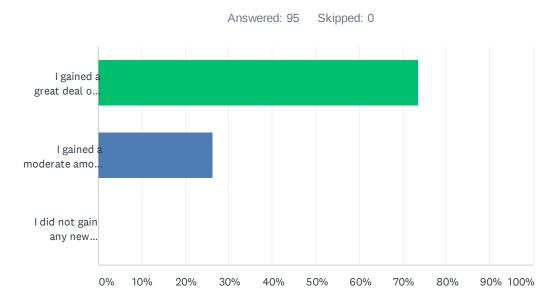
| ANSWER CHOICES | RESPONSES | |
|-------------------------------------|-----------|----|
| exceeded my expectations | 47.37% | 45 |
| fulfilled my expectations | 47.37% | 45 |
| partially fulfilled my expectations | 4.21% | 4 |
| did not fulfill my expectations | 1.05% | 1 |
| TOTAL | | 95 |

Q2 How relevant was this course for your professional activities?



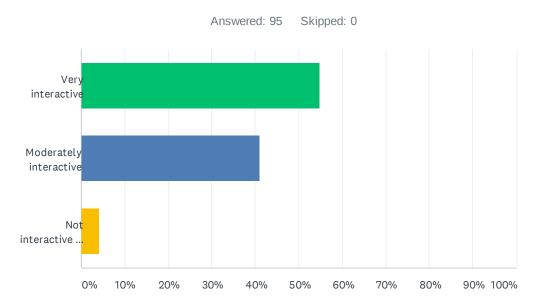
| ANSWER CHOICES | RESPONSES | |
|--------------------|-----------|----|
| extremely relevant | 76.84% | 73 |
| somewhat relevant | 23.16% | 22 |
| not relevant | 0.00% | 0 |
| TOTAL | | 95 |

Q3 Did you gain new knowledge on top of your previous knowledge?



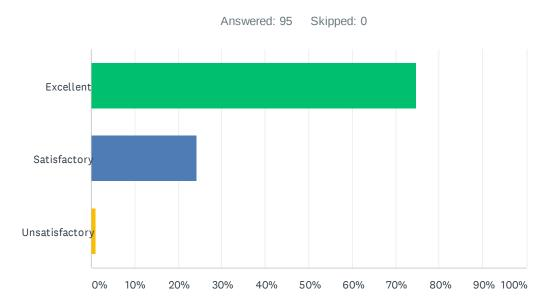
| ANSWER CHOICES | RESPONSES | |
|---|-----------|----|
| I gained a great deal of new knowledge | 73.68% | 70 |
| I gained a moderate amount of new knowledge | 26.32% | 25 |
| I did not gain any new knowledge | 0.00% | 0 |
| TOTAL | | 95 |

Q4 Was the educational course interactive enough?



| ANSWER CHOICES | RESPONSES | |
|------------------------|-----------|----|
| Very interactive | 54.74% | 52 |
| Moderately interactive | 41.05% | 39 |
| Not interactive at all | 4.21% | 4 |
| TOTAL | | 95 |

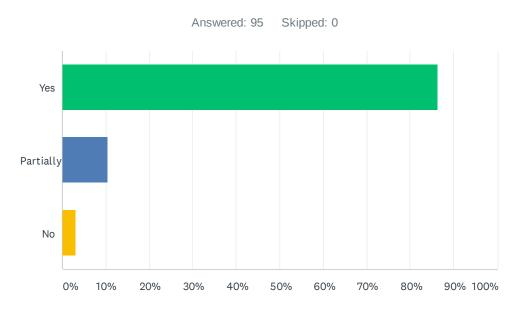
Q5 How would you rate the format/location of the course?



| ANSWER CHOICES | RESPONSES | |
|----------------|-----------|----|
| Excellent | 74.74% | 71 |
| Satisfactory | 24.21% | 23 |
| Unsatisfactory | 1.05% | 1 |
| TOTAL | | 95 |

| # | IF UNSATISFACTORY, PLEASE COMMENT | DATE |
|---|--|------------------|
| 1 | Everything is awesome, from the presentation, discussion, and learning | 4/1/2021 9:51 AM |
| 2 | Excellent speakers | 4/1/2021 9:24 AM |

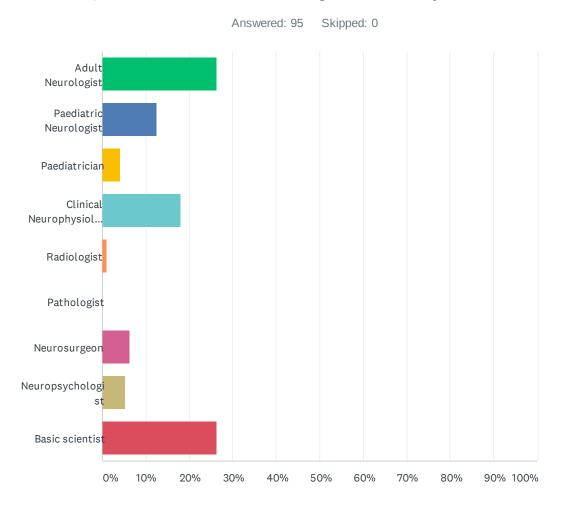
Q6 Was the content of the educational activity in agreement with the advertisement?



| ANSWER CHOICES | RESPONSES | |
|----------------|-----------|----|
| Yes | 86.32% | 82 |
| Partially | 10.53% | 10 |
| No | 3.16% | 3 |
| TOTAL | | 95 |

| # | IF PARTIALLY OR NO, PLEASE COMMENT | DATE |
|---|------------------------------------|------------------|
| 1 | No comment | 4/1/2021 9:51 AM |

Q7 Which of the following describes you best



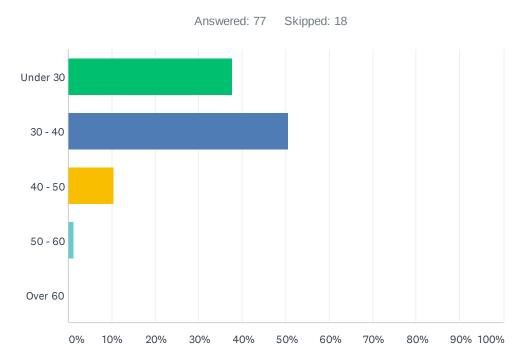
| ANSWER CHOICES | RESPONSES | |
|----------------------------|-----------|----|
| Adult Neurologist | 26.32% | 25 |
| Paediatric Neurologist | 12.63% | 12 |
| Paediatrician | 4.21% | 4 |
| Clinical Neurophysiologist | 17.89% | 17 |
| Radiologist | 1.05% | 1 |
| Pathologist | 0.00% | 0 |
| Neurosurgeon | 6.32% | 6 |
| Neuropsychologist | 5.26% | 5 |
| Basic scientist | 26.32% | 25 |
| TOTAL | | 95 |

| # | OTHER (PLEASE SPECIFY) | DATE |
|---|--|-------------------|
| 1 | Bsc in Neurocience, currently EEG Technician | 4/1/2021 12:46 PM |
| 2 | Registered Nurse | 4/1/2021 12:34 PM |

2nd Annual Saudi EEG Symposium

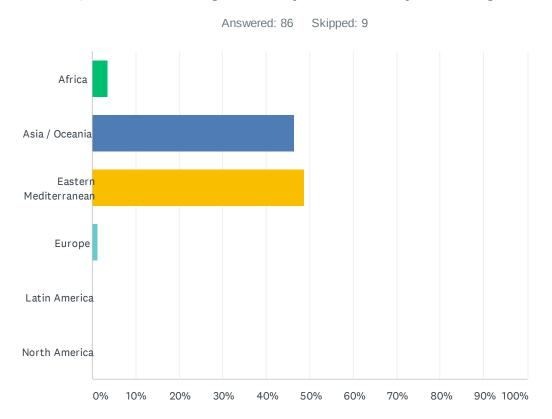
| 3 | Psychirst | 4/1/2021 12:19 PM |
|----|------------------------------------|-------------------|
| 4 | Student | 4/1/2021 11:55 AM |
| 5 | Nurse | 4/1/2021 11:19 AM |
| 6 | pharmacist | 4/1/2021 10:34 AM |
| 7 | Dermatology | 4/1/2021 10:30 AM |
| 8 | Laboratory Technician | 4/1/2021 10:26 AM |
| 9 | NST student | 4/1/2021 10:24 AM |
| 10 | Registered nurse | 4/1/2021 10:24 AM |
| 11 | Clinical neuroscience technologist | 4/1/2021 10:23 AM |
| 12 | Neurophysiology Tech | 4/1/2021 10:06 AM |
| 13 | Student | 4/1/2021 10:05 AM |
| 14 | Nurse | 4/1/2021 10:03 AM |
| 15 | Nursing Specialist | 4/1/2021 9:51 AM |
| 16 | Nurse | 4/1/2021 9:49 AM |
| 17 | PHARMACIST | 4/1/2021 9:44 AM |
| 18 | health care allied | 4/1/2021 9:42 AM |
| 19 | nurse | 4/1/2021 9:35 AM |
| 20 | General Physician | 4/1/2021 9:35 AM |
| 21 | EEG TECHNICIAN | 4/1/2021 9:33 AM |
| 22 | intern | 4/1/2021 9:31 AM |
| 23 | Anesthesiologist | 4/1/2021 9:28 AM |
| 24 | Nurse | 4/1/2021 9:26 AM |
| 25 | Nurse | 4/1/2021 9:26 AM |
| 26 | Neuroscience Nurse | 4/1/2021 9:25 AM |

Q8 Your age (optional)



| ANSWER CHOICES | RESPONSES | |
|----------------|-----------|----|
| Under 30 | 37.66% | 29 |
| 30 - 40 | 50.65% | 39 |
| 40 - 50 | 10.39% | 8 |
| 50 - 60 | 1.30% | 1 |
| Over 60 | 0.00% | 0 |
| TOTAL | | 77 |

Q9 In which region are you currently working?



| ANSWER CHOICES | RESPONSES | |
|-----------------------|-----------|----|
| Africa | 3.49% | 3 |
| Asia / Oceania | 46.51% | 40 |
| Eastern Mediterranean | 48.84% | 42 |
| Europe | 1.16% | 1 |
| Latin America | 0.00% | 0 |
| North America | 0.00% | 0 |
| TOTAL | | 86 |