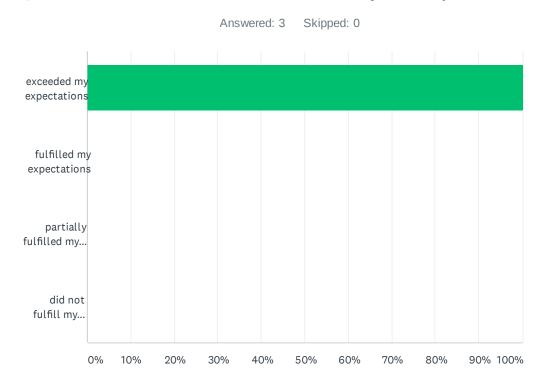
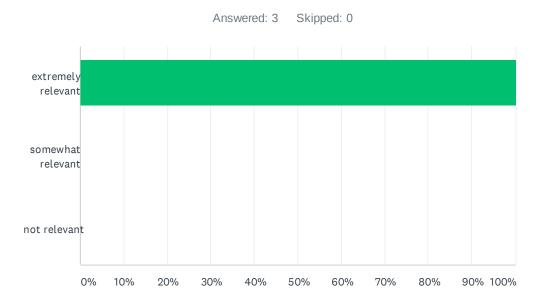
Q1 Did this educational course meet your expectations?



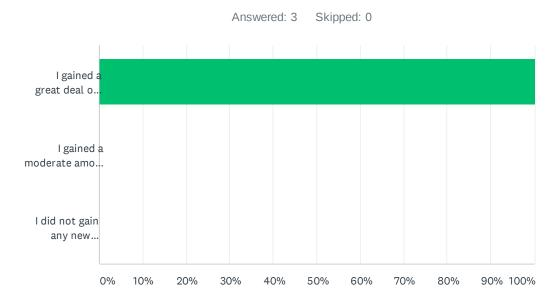
ANSWER CHOICES	RESPONSES	
exceeded my expectations	100.00%	3
fulfilled my expectations	0.00%	0
partially fulfilled my expectations	0.00%	0
did not fulfill my expectations	0.00%	0
TOTAL		3

Q2 How relevant was this course for your professional activities?



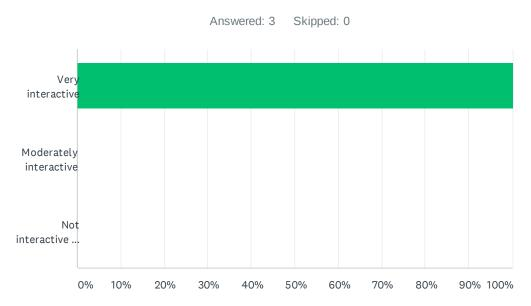
ANSWER CHOICES	RESPONSES	
extremely relevant	100.00%	3
somewhat relevant	0.00%	0
not relevant	0.00%	0
TOTAL		3

Q3 Did you gain new knowledge on top of your previous knowledge?



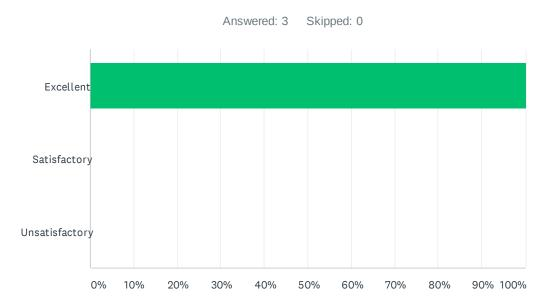
ANSWER CHOICES	RESPONSES	
I gained a great deal of new knowledge	100.00%	3
I gained a moderate amount of new knowledge	0.00%	0
I did not gain any new knowledge	0.00%	0
TOTAL		3

Q4 Was the educational course interactive enough?



ANSWER CHOICES	RESPONSES	
Very interactive	100.00%	3
Moderately interactive	0.00%	0
Not interactive at all	0.00%	0
TOTAL		3

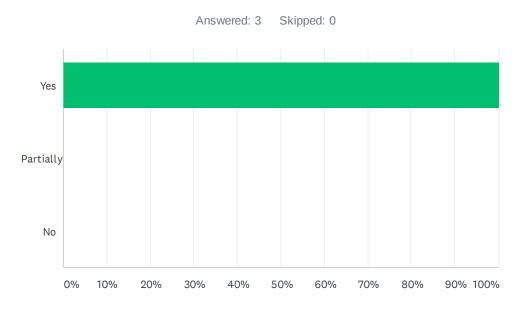
Q5 How would you rate the format/location of the course?



ANSWER CHOICES	RESPONSES	
Excellent	100.00%	3
Satisfactory	0.00%	0
Unsatisfactory	0.00%	0
TOTAL		3

#	IF UNSATISFACTORY, PLEASE COMMENT	DATE
	There are no responses.	

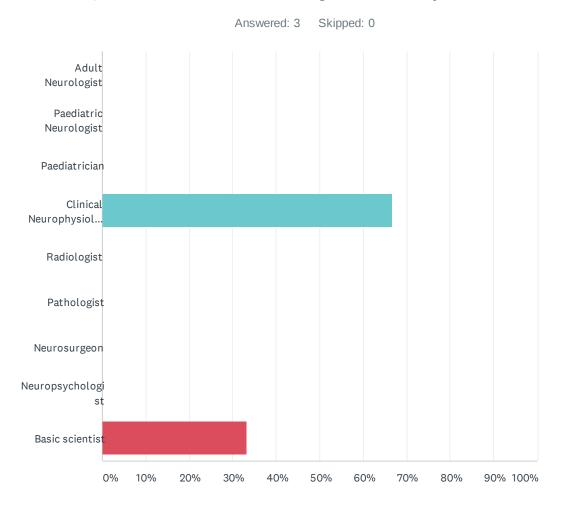
Q6 Was the content of the educational activity in agreement with the advertisement?



ANSWER CHOICES	RESPONSES	
Yes	100.00%	3
Partially	0.00%	0
No	0.00%	0
TOTAL		3

#	IF PARTIALLY OR NO, PLEASE COMMENT	DATE
	There are no responses.	

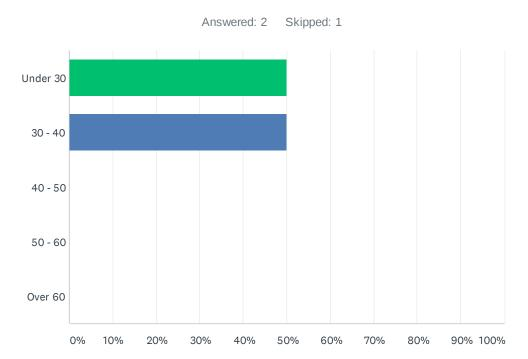
Q7 Which of the following describes you best



ANSWER CHOICES	RESPONSES	
Adult Neurologist	0.00%	0
Paediatric Neurologist	0.00%	0
Paediatrician	0.00%	0
Clinical Neurophysiologist	66.67%	2
Radiologist	0.00%	0
Pathologist	0.00%	0
Neurosurgeon	0.00%	0
Neuropsychologist	0.00%	0
Basic scientist	33.33%	1
TOTAL		3

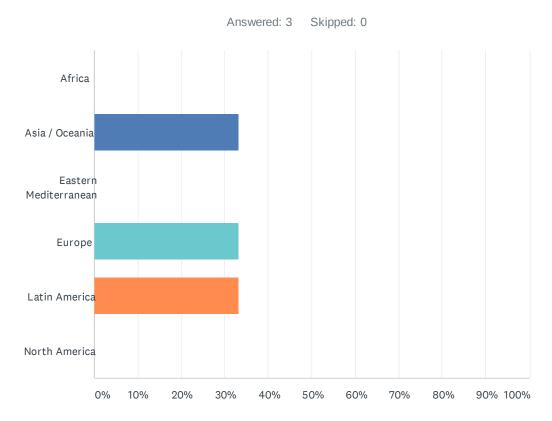
#	OTHER (PLEASE SPECIFY)	DATE
1	Neuro technician	3/20/2021 3:59 PM

Q8 Your age (optional)



ANSWER CHOICES	RESPONSES	
Under 30	50.00%	1
30 - 40	50.00%	1
40 - 50	0.00%	0
50 - 60	0.00%	0
Over 60	0.00%	0
TOTAL		2

Q9 In which region are you currently working?



ANSWER CHOICES	RESPONSES	
Africa	0.00%	0
Asia / Oceania	33.33%	1
Eastern Mediterranean	0.00%	0
Europe	33.33%	1
Latin America	33.33%	1
North America	0.00%	0
TOTAL		3