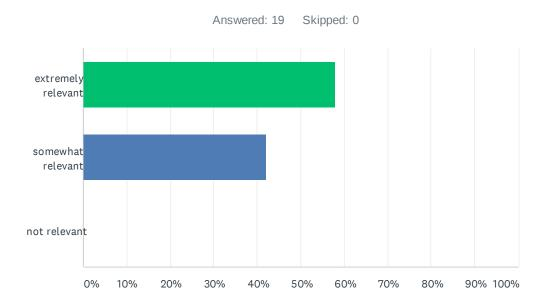


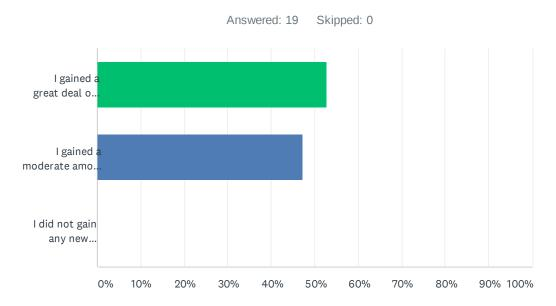
| ANSWER CHOICES | RESPONSES | |
|-------------------------------------|-----------|----|
| exceeded my expectations | 15.79% | 3 |
| fulfilled my expectations | 78.95% | 15 |
| partially fulfilled my expectations | 5.26% | 1 |
| did not fulfill my expectations | 0.00% | 0 |
| TOTAL | | 19 |

Q2 How relevant was this course for your professional activities?

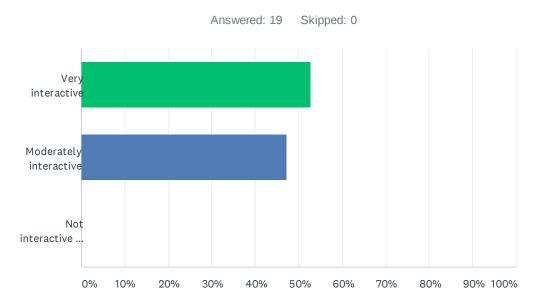


| ANSWER CHOICES | RESPONSES |
|--------------------|-----------|
| extremely relevant | 57.89% 11 |
| somewhat relevant | 42.11% 8 |
| not relevant | 0.00% 0 |
| TOTAL | 19 |

Q3 Did you gain new knowledge on top of your previous knowledge?



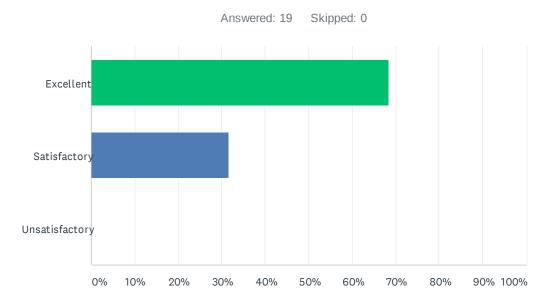
| ANSWER CHOICES | RESPONSES | |
|---|-----------|----|
| I gained a great deal of new knowledge | 52.63% | 10 |
| I gained a moderate amount of new knowledge | 47.37% | 9 |
| I did not gain any new knowledge | 0.00% | 0 |
| TOTAL | | 19 |



Q4 Was the educational course interactive enough?

| ANSWER CHOICES | RESPONSES | |
|------------------------|-----------|----|
| Very interactive | 52.63% | 10 |
| Moderately interactive | 47.37% | 9 |
| Not interactive at all | 0.00% | 0 |
| TOTAL | | 19 |

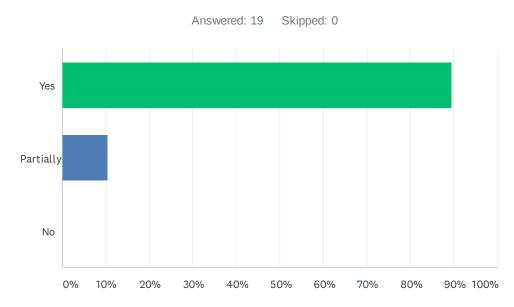
Q5 How would you rate the format/location of the course?



| ANSWER CHOICES | RESPONSES | |
|----------------|-----------|----|
| Excellent | 68.42% | 13 |
| Satisfactory | 31.58% | 6 |
| Unsatisfactory | 0.00% | 0 |
| TOTAL | | 19 |

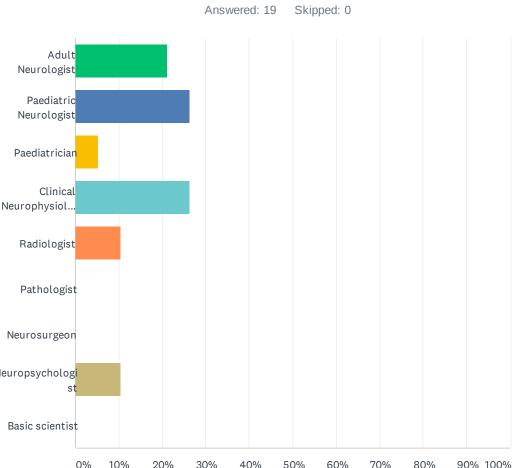
| # | IF UNSATISFACTORY, PLEASE COMMENT | DATE |
|---|-----------------------------------|-------------------|
| 1 | Yes | 5/30/2021 7:20 AM |
| 2 | Intresting | 5/29/2021 2:05 PM |

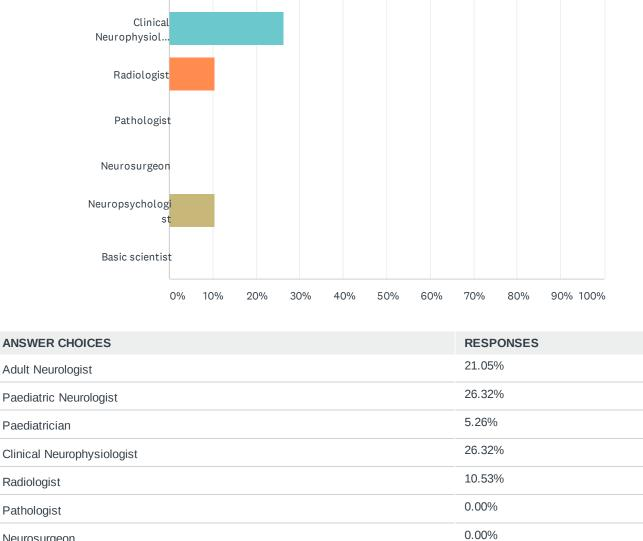
Q6 Was the content of the educational activity in agreement with the advertisement?



| ANSWER CHOICES | RESPONSES | |
|----------------|-----------|----|
| Yes | 89.47% | 17 |
| Partially | 10.53% | 2 |
| No | 0.00% | 0 |
| TOTAL | | 19 |

| # | IF PARTIALLY OR NO, PLEASE COMMENT | DATE |
|---|------------------------------------|-------------------|
| 1 | Yes | 5/30/2021 7:20 AM |
| 2 | Yes | 5/29/2021 2:05 PM |





4

5

1

5

2

0

0

2

0

19

Q7 Which of the following describes you best

| Neuropsychologist |
|-------------------|
|-------------------|

Neurosurgeon

Radiologist

Pathologist

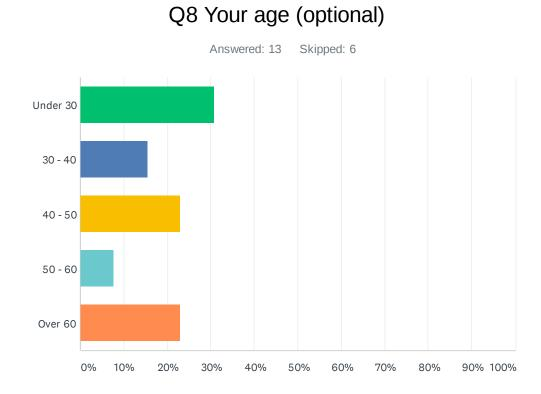
Basic scientist

TOTAL

| # | OTHER (PLEASE SPECIFY) | DATE |
|---|--|-------------------|
| 1 | In addition to , epelipsy and E.E.G specialist | 5/30/2021 3:42 AM |
| 2 | Radiolody Technologist | 5/29/2021 2:05 PM |

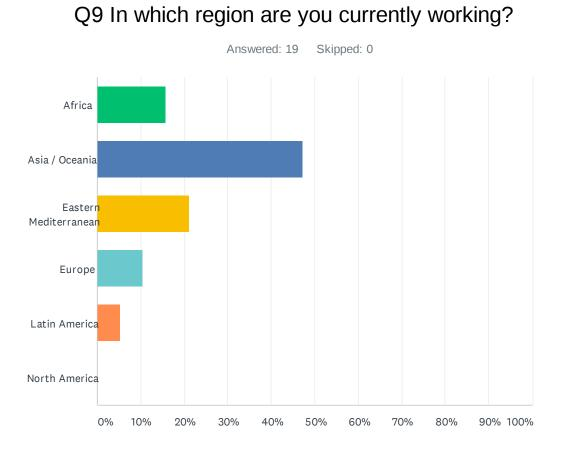
10.53%

0.00%



| ANSWER CHOICES | RESPONSES | |
|----------------|-----------|----|
| Under 30 | 30.77% | 4 |
| 30 - 40 | 15.38% | 2 |
| 40 - 50 | 23.08% | 3 |
| 50 - 60 | 7.69% | 1 |
| Over 60 | 23.08% | 3 |
| TOTAL | 1 | 13 |

9/10



.

Epilepsy Stigma in EMR

| ANSWER CHOICES | RESPONSES | |
|-----------------------|-----------|----|
| Africa | 15.79% | 3 |
| Asia / Oceania | 47.37% | 9 |
| Eastern Mediterranean | 21.05% | 4 |
| Europe | 10.53% | 2 |
| Latin America | 5.26% | 1 |
| North America | 0.00% | 0 |
| TOTAL | | 19 |