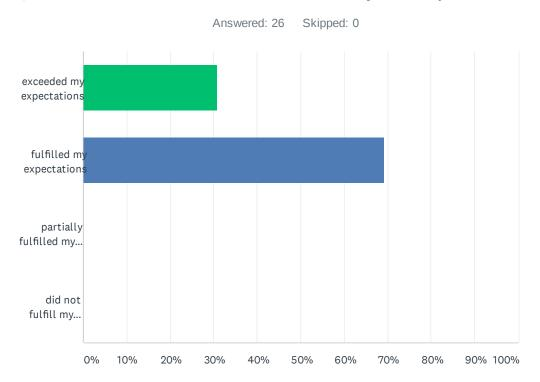
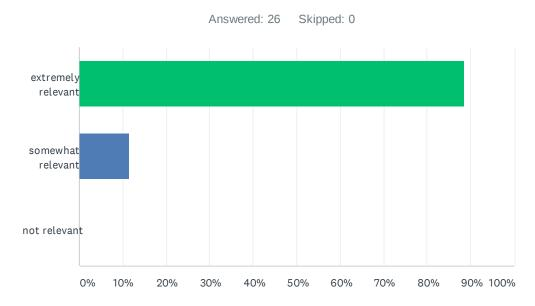
### Q1 Did this educational course meet your expectations?



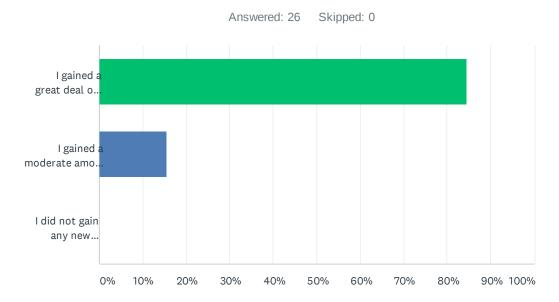
| ANSWER CHOICES                      | RESPONSES |    |
|-------------------------------------|-----------|----|
| exceeded my expectations            | 30.77%    | 8  |
| fulfilled my expectations           | 69.23%    | 18 |
| partially fulfilled my expectations | 0.00%     | 0  |
| did not fulfill my expectations     | 0.00%     | 0  |
| TOTAL                               |           | 26 |

### Q2 How relevant was this course for your professional activities?



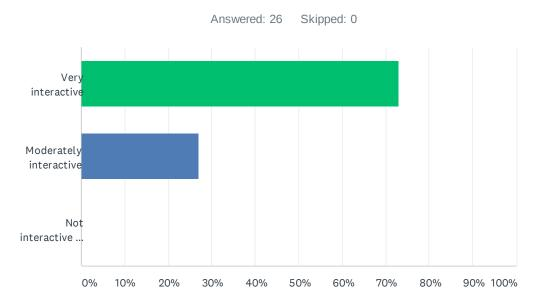
| ANSWER CHOICES     | RESPONSES |    |
|--------------------|-----------|----|
| extremely relevant | 88.46%    | 23 |
| somewhat relevant  | 11.54%    | 3  |
| not relevant       | 0.00%     | 0  |
| TOTAL              |           | 26 |

### Q3 Did you gain new knowledge on top of your previous knowledge?



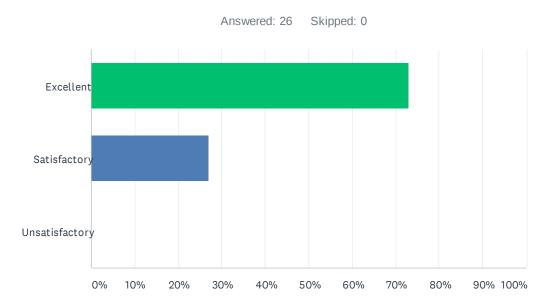
| ANSWER CHOICES                              | RESPONSES |    |
|---|-----------|----|
| I gained a great deal of new knowledge      | 84.62%    | 22 |
| I gained a moderate amount of new knowledge | 15.38%    | 4  |
| I did not gain any new knowledge            | 0.00%     | 0  |
| TOTAL                                       |           | 26 |

### Q4 Was the educational course interactive enough?



| ANSWER CHOICES         | RESPONSES |    |
|------------------------|-----------|----|
| Very interactive       | 73.08%    | 19 |
| Moderately interactive | 26.92%    | 7  |
| Not interactive at all | 0.00%     | 0  |
| TOTAL                  |           | 26 |

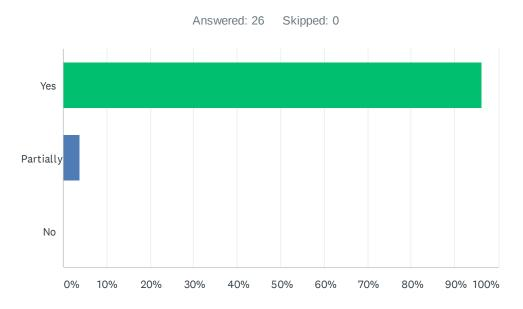
### Q5 How would you rate the format/location of the course?



| ANSWER CHOICES | RESPONSES |    |
|----------------|-----------|----|
| Excellent      | 73.08%    | 19 |
| Satisfactory   | 26.92%    | 7  |
| Unsatisfactory | 0.00%     | 0  |
| TOTAL          |           | 26 |

| # | IF UNSATISFACTORY, PLEASE COMMENT  | DATE              |
|---|--|-------------------|
| 1 | In live would be much better   | 5/10/2021 2:58 AM |
| 2 | programm was very long, too long for online, not enough breaks, poor time management | 5/6/2021 11:25 AM |

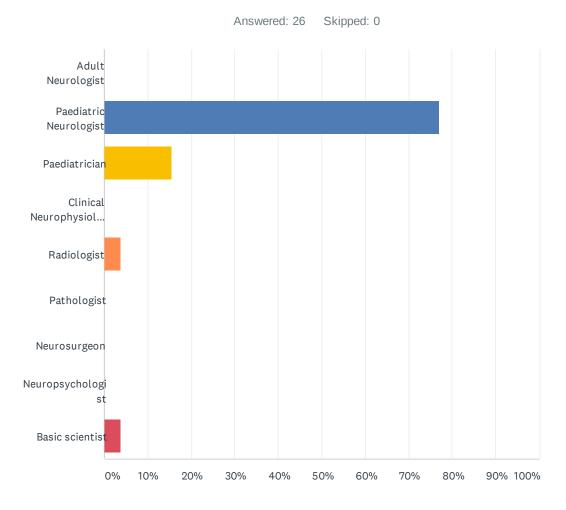
# Q6 Was the content of the educational activity in agreement with the advertisement?



| ANSWER CHOICES | RESPONSES |    |
|----------------|-----------|----|
| Yes            | 96.15%    | 25 |
| Partially      | 3.85%     | 1  |
| No             | 0.00%     | 0  |
| TOTAL          |           | 26 |

| # | IF PARTIALLY OR NO, PLEASE COMMENT | DATE |
|---|------------------------------------|------|
|   | There are no responses.            |      |

### Q7 Which of the following describes you best

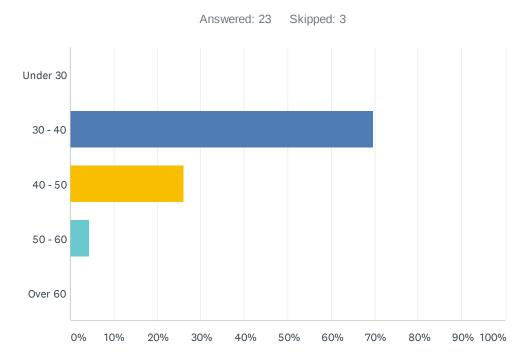


| ANSWER CHOICES             | RESPONSES |    |
|----------------------------|-----------|----|
| Adult Neurologist          | 0.00%     | 0  |
| Paediatric Neurologist     | 76.92%    | 20 |
| Paediatrician              | 15.38%    | 4  |
| Clinical Neurophysiologist | 0.00%     | 0  |
| Radiologist                | 3.85%     | 1  |
| Pathologist                | 0.00%     | 0  |
| Neurosurgeon               | 0.00%     | 0  |
| Neuropsychologist          | 0.00%     | 0  |
| Basic scientist            | 3.85%     | 1  |
| TOTAL                      |           | 26 |

| # | OTHER (PLEASE SPECIFY)           | DATE             |
|---|----------------------------------|------------------|
| 1 | Neurodevelopmental Paediatrician | 5/6/2021 1:37 PM |
| 2 | Pharmacologist                   | 5/6/2021 1:02 PM |

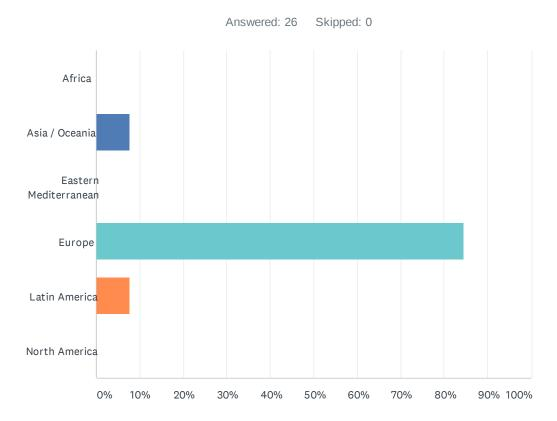
3 Resident in Paediatrics 5/6/2021 12:33 PM

## Q8 Your age (optional)



| ANSWER CHOICES | RESPONSES |    |
|----------------|-----------|----|
| Under 30       | 0.00%     | 0  |
| 30 - 40        | 69.57%    | 16 |
| 40 - 50        | 26.09%    | 6  |
| 50 - 60        | 4.35%     | 1  |
| Over 60        | 0.00%     | 0  |
| TOTAL          |           | 23 |

### Q9 In which region are you currently working?



| ANSWER CHOICES        | RESPONSES |    |
|-----------------------|-----------|----|
| Africa                | 0.00%     | 0  |
| Asia / Oceania        | 7.69%     | 2  |
| Eastern Mediterranean | 0.00%     | 0  |
| Europe                | 84.62%    | 22 |
| Latin America         | 7.69%     | 2  |
| North America         | 0.00%     | 0  |
| TOTAL                 |           | 26 |