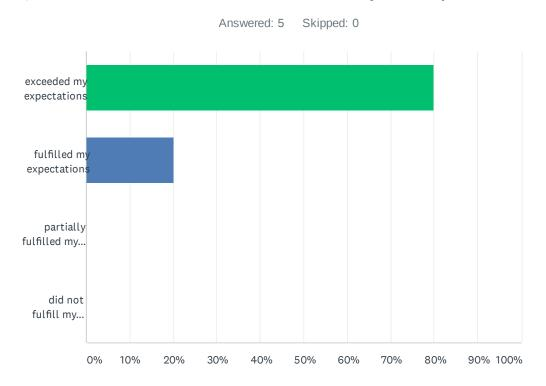
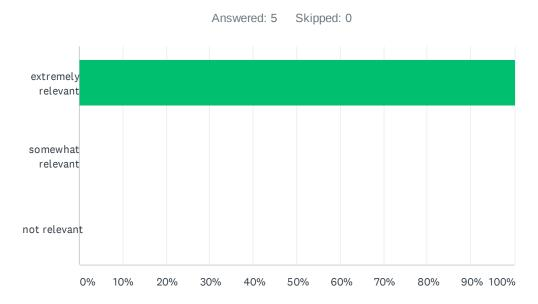
Q1 Did this educational course meet your expectations?



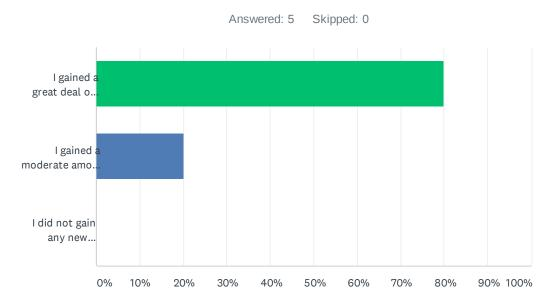
ANSWER CHOICES	RESPONSES	
exceeded my expectations	80.00%	4
fulfilled my expectations	20.00%	1
partially fulfilled my expectations	0.00%	0
did not fulfill my expectations	0.00%	0
TOTAL		5

Q2 How relevant was this course for your professional activities?



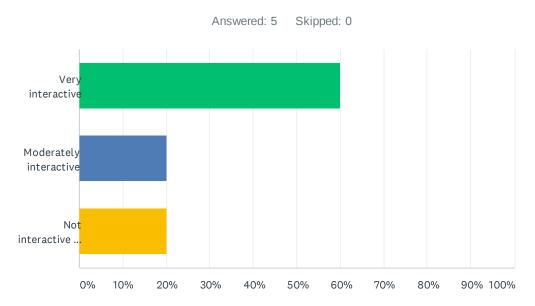
ANSWER CHOICES	RESPONSES	
extremely relevant	100.00%	5
somewhat relevant	0.00%	0
not relevant	0.00%	0
TOTAL		5

Q3 Did you gain new knowledge on top of your previous knowledge?



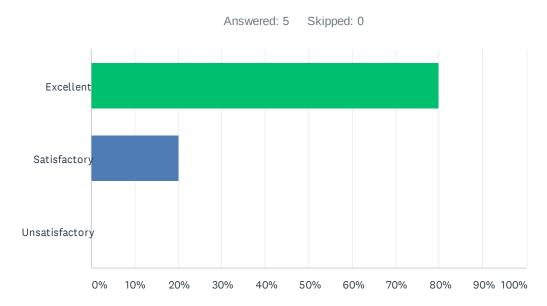
ANSWER CHOICES	RESPONSES	
I gained a great deal of new knowledge	80.00%	4
I gained a moderate amount of new knowledge	20.00%	1
I did not gain any new knowledge	0.00%	0
TOTAL		5

Q4 Was the educational course interactive enough?



ANSWER CHOICES	RESPONSES	
Very interactive	60.00%	3
Moderately interactive	20.00%	1
Not interactive at all	20.00%	1
TOTAL		5

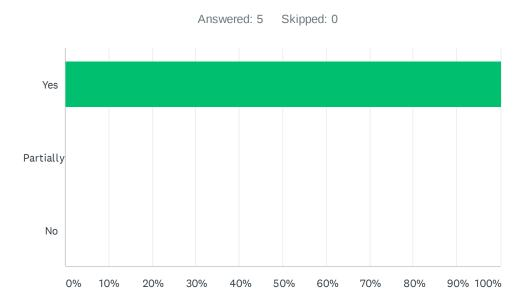
Q5 How would you rate the format/location of the course?



ANSWER CHOICES	RESPONSES	
Excellent	80.00%	4
Satisfactory	20.00%	1
Unsatisfactory	0.00%	0
TOTAL		5

#	IF UNSATISFACTORY, PLEASE COMMENT	DATE
	There are no responses.	

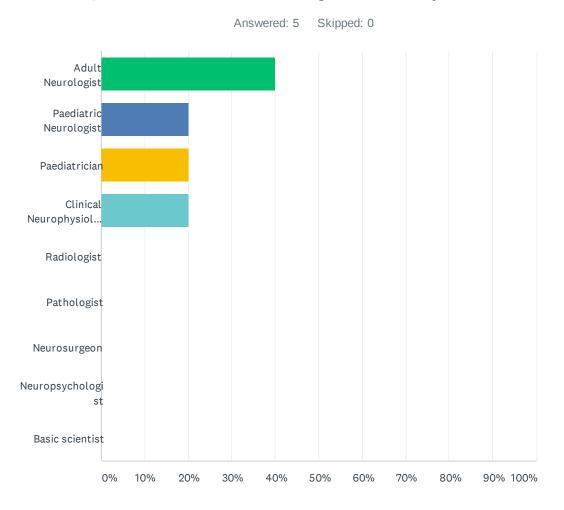
Q6 Was the content of the educational activity in agreement with the advertisement?



ANSWER CHOICES	RESPONSES	
Yes	100.00%	5
Partially	0.00%	0
No	0.00%	0
TOTAL		5

#	IF PARTIALLY OR NO, PLEASE COMMENT	DATE
	There are no responses.	

Q7 Which of the following describes you best



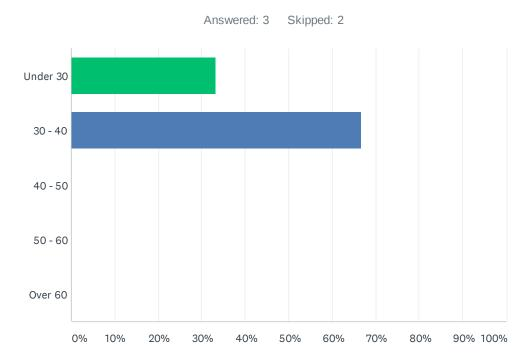
ANSWER CHOICES	RESPONSES	
Adult Neurologist	40.00%	2
Paediatric Neurologist	20.00%	1
Paediatrician	20.00%	1
Clinical Neurophysiologist	20.00%	1
Radiologist	0.00%	0
Pathologist	0.00%	0
Neurosurgeon	0.00%	0
Neuropsychologist	0.00%	0
Basic scientist	0.00%	0
TOTAL		5

DATE

OTHER (PLEASE SPECIFY)

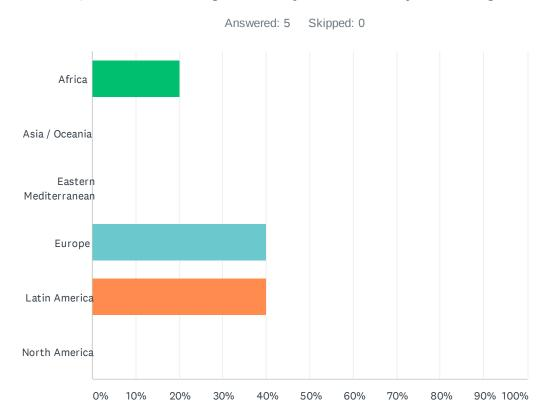
There are no responses.

Q8 Your age (optional)



ANSWER CHOICES	RESPONSES	
Under 30	33.33%	1
30 - 40	66.67%	2
40 - 50	0.00%	0
50 - 60	0.00%	0
Over 60	0.00%	0
TOTAL		3

Q9 In which region are you currently working?



ANSWER CHOICES	RESPONSES	
Africa	20.00%	1
Asia / Oceania	0.00%	0
Eastern Mediterranean	0.00%	0
Europe	40.00%	2
Latin America	40.00%	2
North America	0.00%	0
TOTAL		5