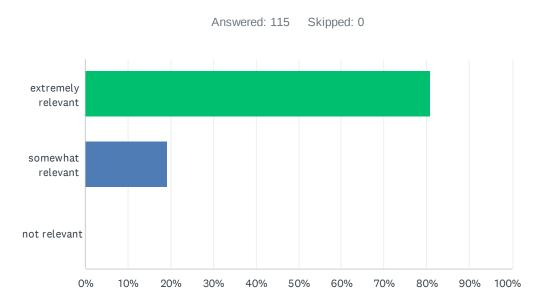


| Q1 Did this educational | course meet your expectations? |
|-------------------------|--------------------------------|
|-------------------------|--------------------------------|

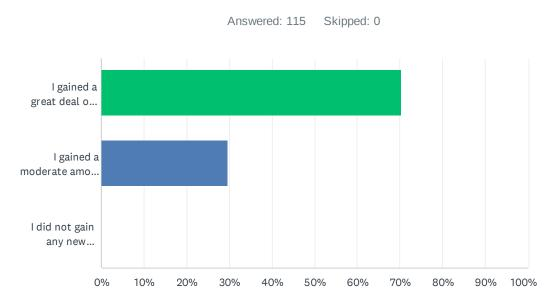
| ANSWER CHOICES | RESPONSES | |
|-------------------------------------|-----------|-----|
| exceeded my expectations | 42.61% | 49 |
| fulfilled my expectations | 52.17% | 60 |
| partially fulfilled my expectations | 5.22% | 6 |
| did not fulfill my expectations | 0.00% | 0 |
| TOTAL | | 115 |

Q2 How relevant was this course for your professional activities?

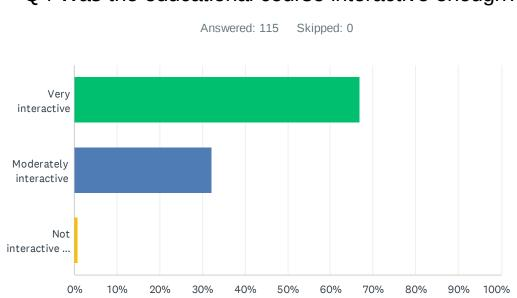


| ANSWER CHOICES | RESPONSES |
|--------------------|-----------|
| extremely relevant | 80.87% 93 |
| somewhat relevant | 19.13% 22 |
| not relevant | 0.00% 0 |
| TOTAL | 115 |

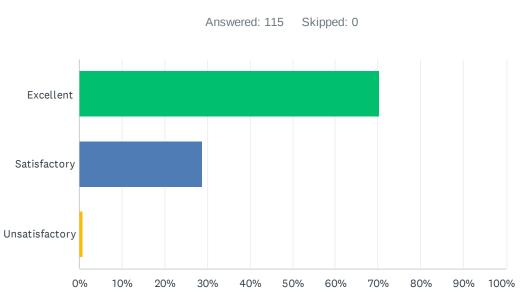
Q3 Did you gain new knowledge on top of your previous knowledge?



| ANSWER CHOICES | RESPONSES | |
|---|-----------|-----|
| I gained a great deal of new knowledge | 70.43% | 81 |
| I gained a moderate amount of new knowledge | 29.57% | 34 |
| I did not gain any new knowledge | 0.00% | 0 |
| TOTAL | | 115 |



| ANSWER CHOICES | RESPONSES | |
|------------------------|-----------|-----|
| Very interactive | 66.96% | 77 |
| Moderately interactive | 32.17% | 37 |
| Not interactive at all | 0.87% | 1 |
| TOTAL | | 115 |



| | 0% | 10% | 20% | 30% | 40% | 50% | 60% | 70% | 80% | 90% | 100% |
|----------------|----|-----|-----|-----|-----|-----|-----|-------|-----|-----|------|
| ANSWER CHOICES | | | | | | | RE | SPONS | ES | | |
| Excellent | | | | | | | 70 | .43% | | | |
| Satisfactory | | | | | | | 28 | .70% | | | |
| Unsatisfactory | | | | | | | 0.8 | 37% | | | |
| TOTAL | | | | | | | | | | | |

81

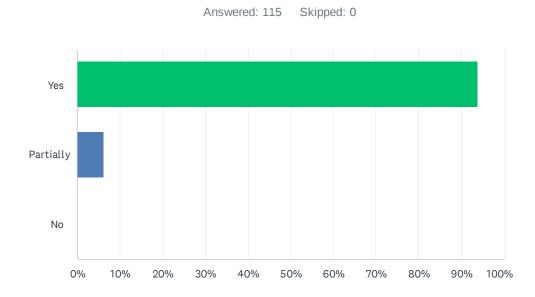
33

1

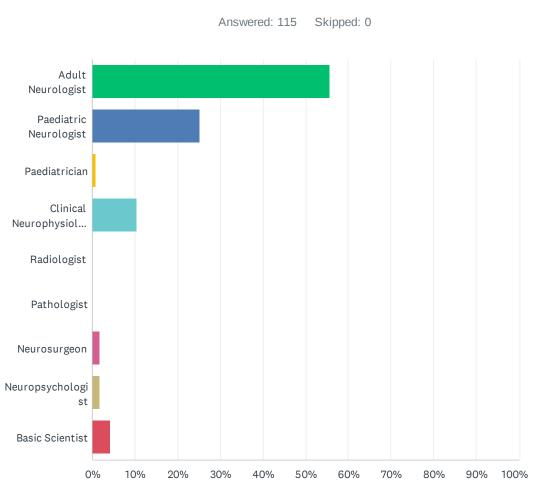
115

Q5 How would you rate the format of the course?

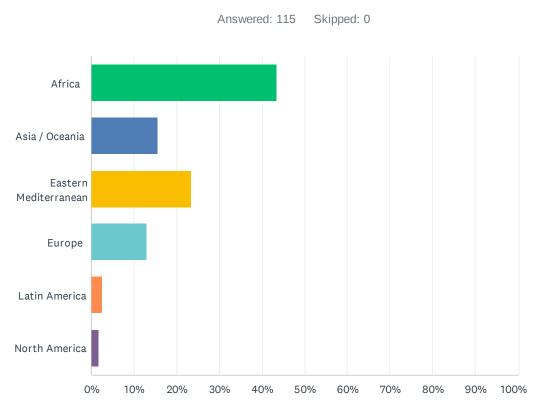
Q6 Was the content of the educational activity in agreement with the advertisement?



| ANSWER CHOICES | RESPONSES |
|----------------|------------|
| Yes | 93.91% 108 |
| Partially | 6.09% 7 |
| No | 0.00% 0 |
| TOTAL | 115 |



| ANSWER CHOICES | RESPONSES | |
|----------------------------|-----------|-----|
| Adult Neurologist | 55.65% | 64 |
| Paediatric Neurologist | 25.22% | 29 |
| Paediatrician | 0.87% | 1 |
| Clinical Neurophysiologist | 10.43% | 12 |
| Radiologist | 0.00% | 0 |
| Pathologist | 0.00% | 0 |
| Neurosurgeon | 1.74% | 2 |
| Neuropsychologist | 1.74% | 2 |
| Basic Scientist | 4.35% | 5 |
| TOTAL | | 115 |



Q8 In which region are you currently working?

| ANSWER CHOICES | RESPONSES | |
|-----------------------|-----------|----|
| Africa | 43.48% 5 | 50 |
| Asia / Oceania | 15.65% 1 | L8 |
| Eastern Mediterranean | 23.48% 2 | 27 |
| Europe | 13.04% 1 | L5 |
| Latin America | 2.61% | 3 |
| North America | 1.74% | 2 |
| TOTAL | 11 | .5 |